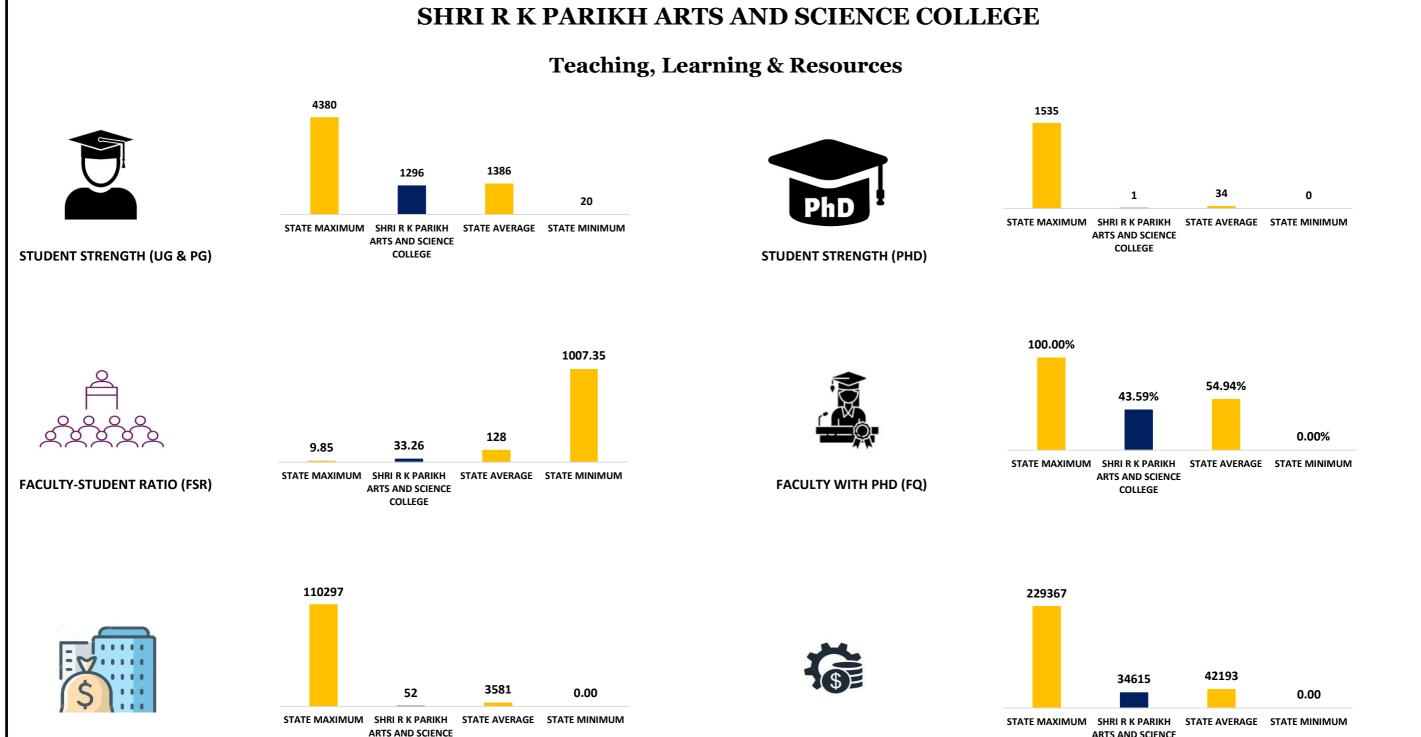




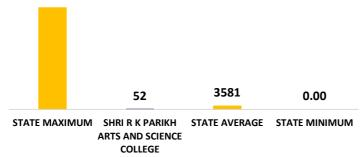
SHRI R K PARIKH ARTS AND SCIENCE COLLEGE					SUB INDICATOR LEVEL		INDICATOR LEVEL		PARAMETER LEVEL		OVERALL CGPA	OVERALL STARS
PARAMETER WEIGHTAGE	PARAMETER	INDICATOR	SUB-INDICATOR	POINTS AVAILABLE	POINTS SCORED	POINTS AVAILABLE	POINTS SCORED	POINTS AVAILABLE	POINTS SCORED	STAR RATING		
40%	TEACHING, LEARNING & RESOURCES (TLR)	STUDENT STRENGTH (SS)	STUDENT STRENGTH (UG & PG)	15	15	20	17.35 13.53	100	55.25	3		
			STUDENT STRENGTH (PHD)	5	2.35							
		FACULTY-STUDENT RATIO (FSR)	FACULTY-STUDENT RATIO (FSR)	30	13.53	30						
		FACULTY WITH PHD AND EXPERIENCE (FQE)	FACULTY WITH PHD (FQ)	10	4.59	20	12.06					
			FACULTY EXPERIENCE (FE)	10	7.4 7							
		FINANCIAL RESOURCES AND THEIR UTILISATION (FRU)	CAPITAL EXPENDITURE (BC)	7.5	0.00	30	12.31					
			OPERATIONAL EXPENDITURE (BO)	22.5	12.31							
15%	PROFESSIONAL	PUBLICATIONS (PU)	PUBLICATIONS (PU)	70	34.65	70 30	34.65	100	34.65	2		
		QUALITY OF PUBLICATIONS (QP)	CITATIONS	30	o		o					
25%	GRADUATION OUTCOMES (GO)	PLACEMENT AND HIGHER STUDIES (GPH)	PLACEMENT AND HIGHER STUDIES (GPH)	40	40	40		33 100 64		4	2.8	3
		UNIVERSITY EXAMINATIONS (GUE)	UNIVERSITY EXAMINATIONS(GUE)	40	15.29	40 64.33 20	64.33		64.33			
		MEDIAN SALARY (GMS)	MEDIAN SALARY (GMS)	20	9.04							
10%	OUTREACH AND INCLUSIVITY (OI)	REGION DIVERSITY (RD)	STUDENTS FROM OTHER STATES	25	0	30	0	100	48.98	3		
			STUDENTS FROM OTHER COUNTRIES	5	0							
		WOMEN DIVERSITY (WD)	WOMEN STUDENTS (WS)	15	13.98	30	28.98 0					
			WOMEN FACULTY (WF)	15	15							
		ECONOMICALLY AND SOCIALLY CHALLENGED STUDENTS (ESCS)	ECONOMICALLY AND SOCIALLY CHALLENGED STUDENTS (ESCS)	20	0	20						
		FACILITIES FOR PHYSICALLY CHALLENGED STUDENTS (PCS)	FACILITIES FOR PHYSICALLY CHALLENGED STUDENTS (PCS)	20	20	20	20					
10%	PERCEPTION (PR)	ACADEMIC PEERS AND EMPLOYERS (PR)						100				
TOTAL SCORE							90		48.28			



Institutional Insights

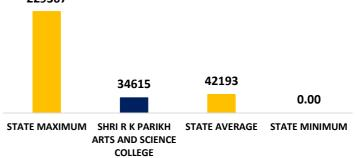








STUDENT (BO)

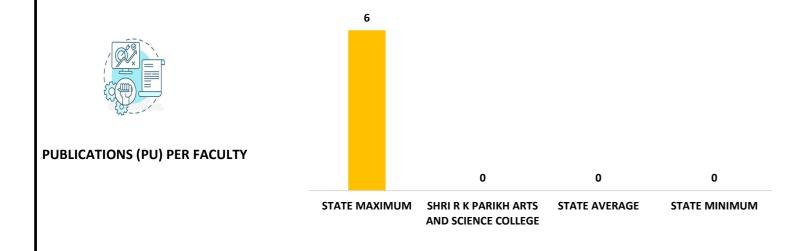




Institutional Insights

SHRI R K PARIKH ARTS AND SCIENCE COLLEGE

Research and Professional Practice





34

0

STATE MAXIMUM SHRI R K PARIKH ARTS AND SCIENCE COLLEGE

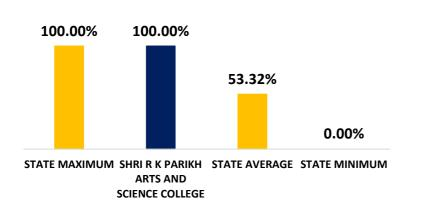
CITATIONS PER FACULTY

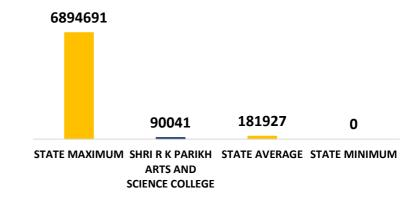


Institutional Insights

SHRI R K PARIKH ARTS AND SCIENCE COLLEGE

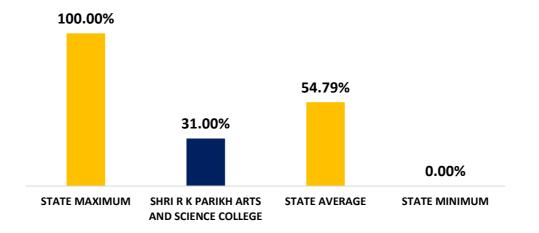
Graduation Outcome





PLACEMENT AND HIGHER STUDIES (GPH)

MEDIAN SALARY (GMS)



UNIVERSITY EXAMINATIONS (GUE)

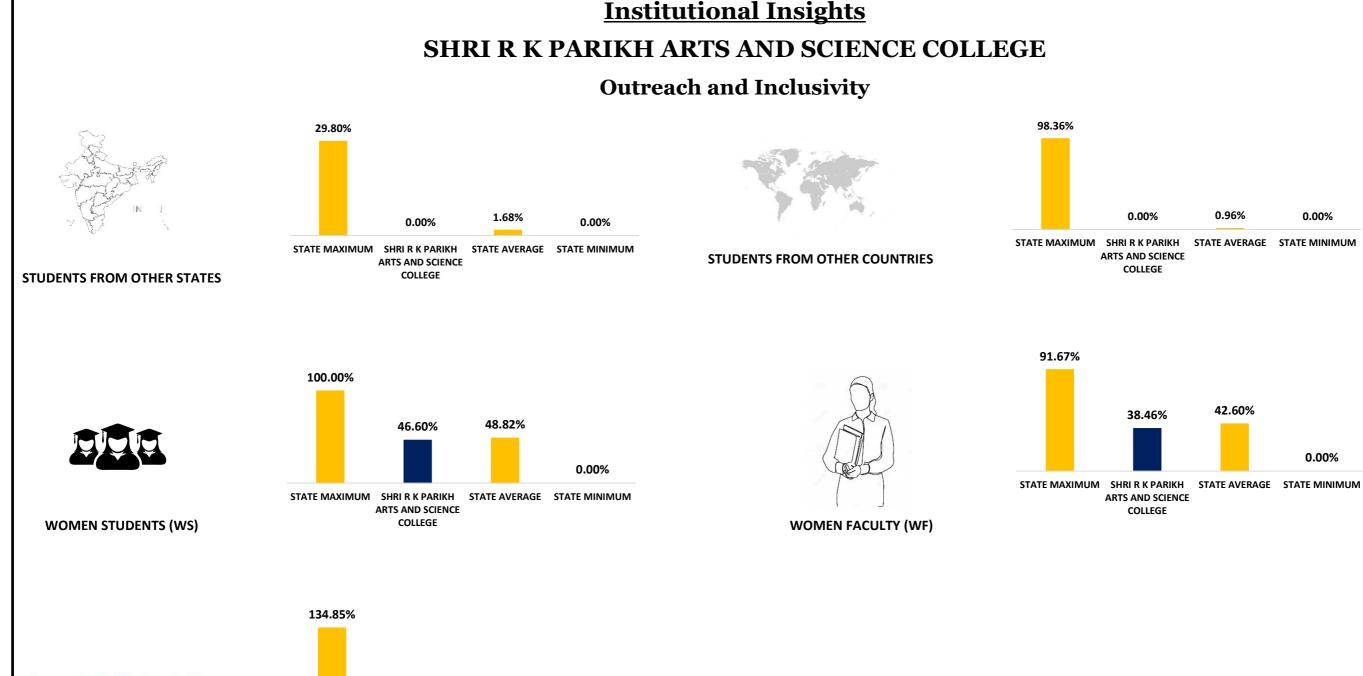


0.00%

0.00%

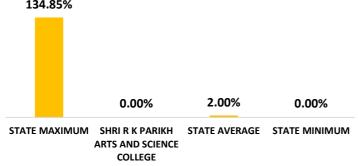
Gujarat State Institutional Rating Framework (GSIRF) - 2021-22

Institutional Insights



Economically Weaker Section

INSTITUTIONAL SCHOLARHSIP FOR ECONOMICALLY AND SOCIALLY CHALLENGED STUDENTS (ESCS)

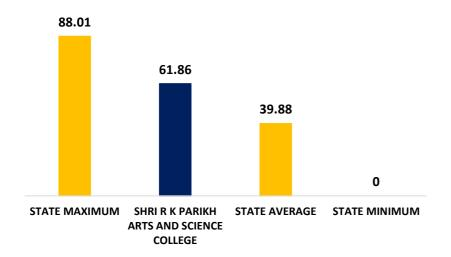




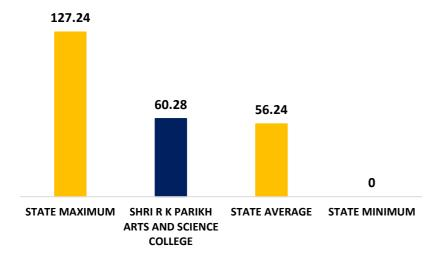
<u>Institutional Insights</u>

SHRI R K PARIKH ARTS AND SCIENCE COLLEGE

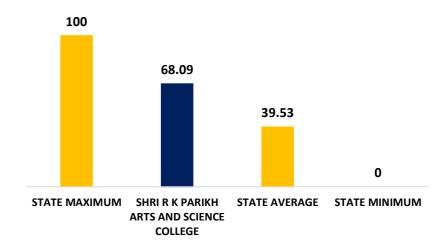
Parameter Overview



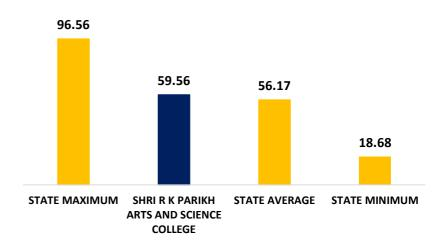
TEACHING, LEARNING & RESOURCES (TLR) SCORE



GRADUATION OUTCOMES (GO) SCORE



RESEARCH AND PROFESSIONAL PRACTICE (RP) SCORE



OUTREACH AND INCLUSIVITY (OI) SCORE